

NECTOR S Line lighting components

Flexible solutions for your lighting designs



The lighting industry is always changing. It is constantly in pursuit of more energy-efficient products with longer life-spans that can be used in different places under different circumstances. **TE Connectivity can assist developers, designers and innovators in gaining a head start in this competitive industry.** For over 60 years we have worked with lighting industry leaders providing them with strong competitive advantages. Today, with over 500,000 part numbers, we are a leader in passive electronic components. Tomorrow we can apply our expertise to your design and development programs.









NECTOR S Line

The Nector S Line connector is a small, power-to-luminaire connector designed to meet the lighting industry's need for a compact, easy-to-install interconnect solution. This 7.5mm connector can easily fit in an 8 mm opening compared to other connectors that require much larger openings. The Nector S Line connector is ideal for applications where a power connection and coupling between lamps is needed. Targeted applications include lighting wiring in offices, kitchens, bathrooms, display cabinets, mountable lightings, shop and household furniture.

Whether it's showing you our value-added solutions or designing a new product; our commitment to advanced engineering and world-class manufacturing delivers innovation to advance your lighting project.





















is believing

Lighting solutions that increase sales

Products need to stand out

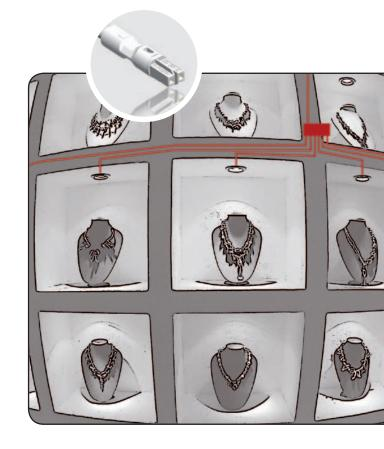
Every product deserves the best presentation possible. Not only in a photograph used for an advertisement, but in its display at a store, a product fair or in the reseller's showroom. Most of the lighting featured in such product presentations should showcase the product in the most optimal way.

THE PROBLEM : An unreliable lighting connection can lead to light failure, which in turn can lead to poor product presentation.

OUR SOLUTION : A **reliable** lighting fixture with a proven connector system. **THE END RESULT :** A **flexible**, high-quality fixture that provides more value through an integrated connector system.

We can make your product stand out

Now you can have a plug-and-play interconnection system that easily conducts power anywhere. With the NECTOR S Line connector, you are no longer limited by the size and shape of a connector. The small, smart wiring solution can make the presentation of any product outstanding.




- Expand the power system and easily split power for two lamps
- Splitter has the function to switch power
- LEDs can be placed in the series using a splitter



Plug-and-play principle.





It's easy and reliable.

Easy. Fast. Compact.

It's our job to make lighting connectors easy to use and fast to implement. The compact NECTOR S Line connector allows you to think freely with your lighting design as its flexibility enables you to move fixtures around product displays for optimum lighting without worrying about any practical implications.

Our connectors can make your lighting visualizations a reality.



lighting as you



imagined it

Flexible solutions with every design.


The creative use of light sources

Every interior designer knows what proper lighting can do to a room, a desk or a cabinet. It can set a room's ambiance, tone a wall color, or apply an accent on just the right spot. Your wiring can be just as **flexible** as your imagination.


Just give us 8mm

If you give us an opening as little as 8mm, the NECTOR S Line connector can fit there. You can power your lights just about anywhere: in a cabinet, inside kitchen furniture or in a headboard. The connector is easy to use, fast to implement and small enough to fit almost anywhere.










Electricity where you need it.


It's the little things

The overall atmosphere of any interior lighting design can change because of a 7.5mm connector. Those few millimeters can give you unparalleled freedom to power your lights. Whether it is 250V, 125V or a low voltage, the plug-and-play connector can expand a lighting system beyond its wall outlet.







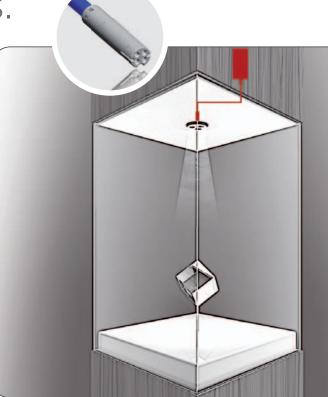


4 pole connector for control applications.

If you need more control.

In many applications you like extra wires for control applications. This 4 pole connector fits through the same hole size diameter as the 2-pole NECTOR S line connector. The same small size is suitable for low voltage applications such as dimming or color control. The 4 pole series includes a SMD connector for pcb mounting and a male and female connector on wire.

Standard cable assemblies for coupling are available in 50 centimeter intervals up to 2.5 (meters) and from 2 feet up to 16 feet in two foot intervals.



small connectors,



optimal connectivity

Freedom in energy distribution.


Less use of space, energy, and design equals better lighting installations.

With the development of LEDs, lighting fixtures are now smaller in size and the possibilities of lighting are expanding. The NECTOR S Line connector can power small fixtures that are designed to fit into almost any space.

Our connector goes places

Well balanced lighting inside a refrigerator or freezer system can increase sales. Products are more noticeable, more appealing and consequently they sell better. When you use the NECTOR S Line connector to power the lights inside your current conventionally-lit freezer or refrigerator case, you have the flexibility to quickly and easily change to a new LED lighting system.

In refrigerator or freezer applications, the sealed NECTOR S Line connector is easy to use. In both new and retrofit installations, its small size makes it almost invisible. The sealed NECTOR S Line connector system includes a range of easy-to-install, flexible products specifically designed for commercial refrigeration and freezer systems.



• Bus bar can be placed anywhere on the cable


- Multiple bus bars can be placed on the cable
- Sealed bus bar and sealed plug provide IP67 protection

FILMER



Displays in a whole new light.





Upgrade your inventory.

What you see is what you get

Customers want to take a good look at the products they are about to purchase. Supermarkets and department stores pay close attention to their overall use of lighting to ensure that the products on their shelves are noticeable. With refrigeration and freezer systems, good lighting is never easy to achieve. New systems are equipped with interior lighting that is optimized. Retrofitting an existing lighting system is a costly operation often not done unless other upgrades are needed.

Upgrade now

When you use the NECTOR S Line connector to retrofit the lighting inside your current system, you have the opportunity to use the latest in interconnect and lighting technology. Not only will the products on your shelves look and sell better, but your store will look better too!



NECTOR S Line Product details

Cable Assembly Euro Style Cable

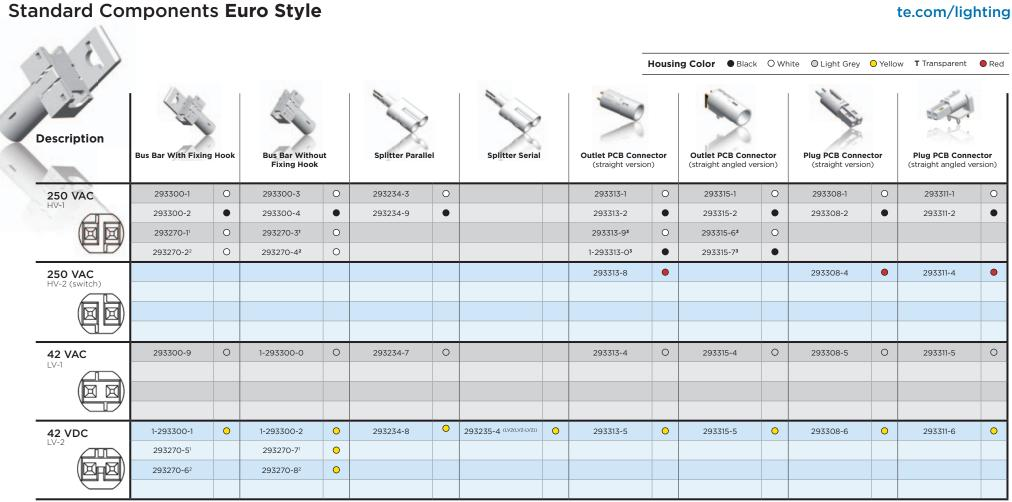
Descriptio	·	■ S Line Plug to Outle		क्र≫≢ा S Line Plug to Pigta		S Line Outlet to Pigt	ail
250 VAC	0.5m	1-2083029-1		1-2083031-1		1-2083033-1	
HV-1	1m	1-2083029-2	•	1-2083031-2		1-2083033-2	•
	1.5m	1-2083029-3	•	1-2083031-3	•	1-2083033-3	
	2m	1-2083029-4	•	1-2083031-4	•	1-2083033-4	•
	0.5m	1-2083029-5	0	1-2083031-5	0	1-2083033-5	0
	1m	1-2083029-6	0	1-2083031-6	0	1-2083033-6	0
Max. 2.5 Am		1-2083029-7	0	1-2083031-7	0	1-2083033-7	0
	2m	1-2083029-8	0	1-2083031-8	0	1-2083033-8	0
250 VAC	0.5m			2-2083031-1	•		
HV-2 (switch	1m			2-2083031-2			
	1.5m			2-2083031-3			
	2m			2-2083031-4	•		
(凶)	<u> (</u>) 0.5m			2-2083031-5	0		
_ .	7 1m			2-2083031-6	0		
Max. 2.5 Am				2-2083031-7	0		
	2m		-	2-2083031-8	0		_
42 VAC	0.5m	1-2083030-1	•	1-2083032-1	•	1-2083034-1	
LV-1	1m	1-2083030-2	•	1-2083032-2	•	1-2083034-2	
	1.5m	1-2083030-3		1-2083032-3		1-2083034-3	
	2m 0.5m	1-2083030-4 1-2083030-5		1-2083032-4 1-2083032-5		1-2083034-4 1-2083034-5	
	1m		0		0		
	1.5m	1-2083030-6 1-2083030-7	0	1-2083032-6 1-2083032-7	0	1-2083034-6 1-2083034-7	
Max. 7 Amp.	2m	1-2083030-7	0	1-2083032-7	0	1-2083034-7	
	0.5m	2-2083030-1		2-2083032-1		2-2083034-1	
42 VDC	1m	2-2083030-2	•	2-2083032-1	•	2-2083034-1	
LV-2	1.5m	2-2083030-3	•	2-2083032-3	•	2-2083034-3	
	2m	2-2083030-4	•	2-2083032-4	•	2-2083034-4	
	X 0.5m	2-2083030-5	0	2-2083032-5	0	2-2083034-5	
H <u></u>	1m	2-2083030-6	0	2-2083032-6	0	2-2083034-6	
Max. 7 Amp.	1.5m	2-2083030-7	0	2-2083032-7	0	2-2083034-7	
Hux. 7 Amp.	2m	2-2083030-8	0	2-2083032-8	0	2-2083034-8	

	S Line 6 Way Distribut Pigtail	S Line 6 Way Distributor Pigtail (switchable)				
1m 1m	1-2083038-1 1-2083038-2					
	12003030 2					
1m			1-2083040-1	•		
1m			1-2083040-2	0		
				_		
1m	1-2083039-1		1-2083041-1			
1m	1-2083039-2	0	1-2083041-2	0		
1m	2-2083039-1		2-2083041-1	•		
1m	2-2083039-2	0	2-2083041-2	•		

				Cable C	Color	Black	O White
		S Line Outlet to Europi		S Line 6 Way distribut to Europlug		S Lin 6 Way Dis to Euro (switch	tributor oplug
	1.8m	1-2083035-1		1-2083036-1			
	1.8m	1-2083035-2	0	1-2083036-2	0		
-							
	1.8m					1-208303	
	1.8m					1-2083037	-2 0
1							
1							
1							
1							

te.com/lighting





1: feed through sealed 2: end run sealed 3: gold plated contact

Q	Handtool for LP Crimp contacts (complete tool)	2-1579004-2		
Ζ	Handgripper for Crimphead +	2-1579005-1		
	Crimphead for LP Crimpcontacts (both parts needed)	3-1579021-8		
8	Applicator for ST Crimpcontacts	9-541803-2		
R	To be used on machine	1725950-6		
÷.,	Handtool for ring clip	3-1579002-1		
	Contact Extraction tool	1-1579007-4		

tools for components on this page

NECTOR S Line Product details

Loose Piece Components Euro style

NECTOR S Line is acc IEC 60320. For more technical specifications go to **te.com/lighting**

	Description	Outlet Housing (to be used with pin contact)	Pin Contact	Tube H03 VVH2	C Ring Clip	Plug Housing (to be used with socket contact)	Socket Contact	Tube H03 VVH2	C Ring Clip	Panel Mount Outlet (to be used with pin contact)	Pin Contact
	250 VAC HV-1	1740262-1 O 1740262-2 ●				1740259-1 ○ 1740259-2 ●					
_	250 VAC HV-2 (switch)		1740335-1 ^(unplated) 1740335-4 ^(tin plated)	1740260-1 O	1740261-1 O	1740259-5	1740336-1 ^(unplated) 1740336-4 ^(tin plated)	1740260-1 O	1740261-1 O		1740335-1 ^(unplated) 1740335-4 ^(tin plated)
-	42 VAC	1740451-1 O	1740335-7 (gold plated)	1740260-2	1740261-2	1740449-1 O	1740336-7 ^(gold plated)	1740260-2	1740261-2		1740335-7 ^(gold plated)
-	42 VDC LV-2	1740451-2				1740449-2				293224-5 O 293224-6 •	
ſ	Description	6 Way Distributor Body	Cover	6 Way Distr butor Body (switchable, be used wit coding ring	/ to h	Cover	IP Boot (to be used on plug and outlet	Wall Outlet Assembly (inclusive blind boot)	Wall Outlet Frame Assembly	Chassis Mount Frame (Panel thick- ness 0.5mm to 1.5mm)	Chassi Mount Housing Sup- port (to be used with chassis mount frame)
-	250 VAC HV-1	1740317-1 O 1740317-3 ●		1740317-2 1740317-4							
-	250 VAC HV-2 (switch)		1740315-1 O		1740316-1	1740315-1 O	293284-1	293285-1 O	293286-1 O 293286-2 O	293302-1 O	293303-1 O
-	42 VAC LV-1	1740317-7 O	1740315-2	1740317-8		1740315-2			293286-3 ●		
-	42 VDC LV-2	1740317-9		1-1740317-1							



NECTOR S Line is acc IEC 60320. For more technical specifications go to **te.com/lighting**

4 Pole Version Euro style

actual hole size

3-		0		0
	Connectors	РСВ	Male (socket) Kit For Pins (to be used with pin contact)	Female (plug) Kit For Socket (to be used with socket contact)
	Key Gray		293412-3	293411-3
	Key White	293415-1	293412-1	293411-1
	Key Black	293415-2	293412-2	293411-2

	Pin contact	Socket contact	Tool
Loose piece	166293-1	166291-1	169341-1 or 91503-1
Small reel for reel fed Hand tool	5-166053-1	5-166051-1	169424-1
Large reel for applicator	166053-1	166051-1	SC-15 (on request)

Cable Assembly - 4 Pole	Female - Female	
0.5m	1-2083115-1	•
1m	1-2083115-2	•
1.5m	1-2083115-3	•
2m	1-2083115-4	•
2.5m	1-2083115-5	•
0.5m	2-2083115-1	0
1m	2-2083115-2	0
1.5m	2-2083115-3	0
2m	2-2083115-4	0
2.5m	2-2083115-5	0

Cable Assembly - 4 Pole	Male - Female	
2m	1-2083116-1	•
4m	1-2083116-2	•
2m	2-2083116-1	0
4m	2-2083116-2	0

NECTOR S Line Product details

Cable Assemblies UL Style Cable

Cable assemblies will be made with **SPT-2 and SVT** cable

	and the second s												able Color O	White
				1	SPT-2	I				1	SVT		1	
1			#989	18 1-		_	-1588.+)	_	10-00-1 		- Mi-) I- (- Mi-)	-	-1531	
	Description		S Line Plug to Outle	ət	S Line Plug to Pigta	ail	S Line Outlet to Pigt	ail	S Line Plug to Outlet	t	S Line Plug to Pigtai	I	S Line Outlet to Pig	gtail
-		2ft			2181148-1	0					2-2083074-1	0		
	125 VAC	4ft			2181148-2	0					2-2083074-2	0		
	switch lead HV-2 Max. 6 Amp.	6ft			2181148-3	0					2-2083074-3	0		
	11V 2110X. 07(mp.	8ft			2181148-4	0					2-2083074-4	0		
		10ft			2181148-5	0					2-2083074-5	0		
		12ft			2181148-6	0					2-2083074-6	0		
		14ft			2181148-7	0					2-2083074-7	0		
		16ft			2181148-8	0					2-2083074-8	0		
		2ft	2181143-1	0	2181193-1	0	2181196-1	0	1-2083073-1	0	1-2083075-1	0	1-2083077-1	0
	125 VAC	4ft	2181143-2	0	2181193-2	0	2181196-2	0	1-2083073-2	0	1-2083075-2	0	1-2083077-2	0
	HV-3 Max. 6 Amp.	6ft	2181143-3	0	2181193-3	0	2181196-3	0	1-2083073-3	0	1-2083075-3	0	1-2083077-3	0
		8ft	2181143-4	0	2181193-4	0	2181196-4	0	1-2083073-4	0	1-2083075-4	0	1-2083077-4	0
		10ft	2181143-5	0	2181193-5	0	2181196-5	0	1-2083073-5	0	1-2083075-5	0	1-2083077-5	0
		12ft	2181143-6	0	2181193-6	0	2181196-6	0	1-2083073-6	0	1-2083075-6	0	1-2083077-6	0
		14ft	2181143-7	0	2181193-7	0	2181196-7	0	1-2083073-7	0	1-2083075-7	0	1-2083077-7	0
		16ft	2181143-8	0	2181193-8	0	2181196-8	0	1-2083073-8	0	1-2083075-8	0	1-2083077-8	0
		2ft	2181191-1	0	2181194-1	0	2181197-1	0	1-2083072-1	0	1-2083074-1	0	1-2083076-1	0
	125 VAC	4ft	2181191-2	0	2181194-2	0	2181197-2	0	1-2083072-2	0	1-2083074-2	0	1-2083076-2	0
	Max. 6 Amp.	6ft	2181191-3	0	2181194-3	0	2181197-3	0	1-2083072-3	0	1-2083074-3	0	1-2083076-3	0
		8ft	2181191-4	0	2181194-4	0	2181197-4	0	1-2083072-4	0	1-2083074-4	0	1-2083076-4	0
		10ft	2181191-5	0	2181194-5	0	2181197-5	0	1-2083072-5	0	1-2083074-5	0	1-2083076-5	0
		12ft	2181191-6	0	2181194-6	0	2181197-6	0	1-2083072-6	0	1-2083074-6	0	1-2083076-6	0
		14ft	2181191-7	0	2181194-7	0	2181197-7	0	1-2083072-7	0	1-2083074-7	0	1-2083076-7	0
		16ft	2181191-8	0	2181194-8	0	2181197-8	0	1-2083072-8	0	1-2083074-8	0	1-2083076-8	0
	10.1/0.0	2ft	2181192-1	0	2181195-1	0	2181198-1	0	2-2083073-1	0	2-2083075-1	0	2-2083077-1	0
	42 VDC LV-2	4ft	2181192-2	0	2181195-2	0	2181198-2	0	2-2083073-2	0	2-2083075-2	0	2-2083077-2	0
	Max. 7 Amp.	6ft	2181192-3	0	2181195-3	0	2181198-3	0	2-2083073-3	0	2-2083075-3	0	2-2083077-3	0
		8ft	2181192-4	0	2181195-4	0	2181198-4	0	2-2083073-4	0	2-2083075-4	0	2-2083077-4	0
		10ft	2181192-5	0	2181195-5	0	2181198-5	0	2-2083073-5	0	2-2083075-5	0	2-2083077-5	0
		12ft	2181192-6	0	2181195-6	0	2181198-6	0	2-2083073-6	0	2-2083075-6	0	2-2083077-6	0
		14ft	2181192-7	0	2181195-7	0	2181198-7	0	2-2083073-7	0	2-2083075-7	0	2-2083077-7	0
		16ft	2181192-8	0	2181195-8	0	2181198-8	0	2-2083073-8	0	2-2083075-8	0	2-2083077-8	0

te.com/lighting





Cable Assemblies UL Style Cable

	STATES .	Cable asse	emblies will be	e ma	ade with SVT o	cab	le						
										c	able Color O Wh	ite	
	•						a	Ires.		£		f	
	Description					-		20	<u> </u>	ç firo		ψo	
	Description		S Line 6 Way Distributo Pigtail	or	S Line 6 Way Distributo Pigtail (switchable)	or	S Line Outlet to Powerp	lug	S Line 6 Way Distribute to Powerplug			ug	
	125 VAC	2ft											
	switch lead HV-2 Max. 6 Amp.	4ft 6ft											
		8ft			1-2083080-1 (HV2-6xHV3)	0					1-2083084-1 (HV2-6xHV3)	0	
		10ft 12ft											
		14ft											
-		16ft											
	125 VAC	2ft 4ft											
	HV-3 Max. 6 Amp.	6ft											
		8ft 10ft	1-2083078-1	0			1-2083082-1	0	1-2083083-1	0			
		12ft											
		14ft											
-		16ft 2ft											
	125 VAC	4ft											
	HV-4 Max. 6 Amp.	6ft						-					
		8ft 10ft					2-2083082-1	0					
		12ft											
		14ft											
-		16ft 2ft											
	42 VDC LV-2	4ft											
	Max. 7 Amp.	6ft	1 2007070 1	0	1-2083081-1 (HV2-6xLV2)	0							
		8ft 10ft	1-2083079-1	0	I-2083081-1 (***2-04642)	0							
		12ft											
		14ft											
-		16ft											

Q	Handtool for LP Crimp contacts (complete tool)	2-1579004-2	
Z	Handgripper for Crimphead +	2-1579005-1	
-	Crimphead for LP Crimpcontacts (both parts needed)	3-1579021-8	
0	Applicator for ST Crimpcontacts	9-541803-2	
2	To be used on machine	1725950-6	
÷.,	Handtool for ring clip	3-1579002-1	
	Contact Extraction tool	1-1579007-4	
	-		

tools for components on this page

NECTOR S Line Product details

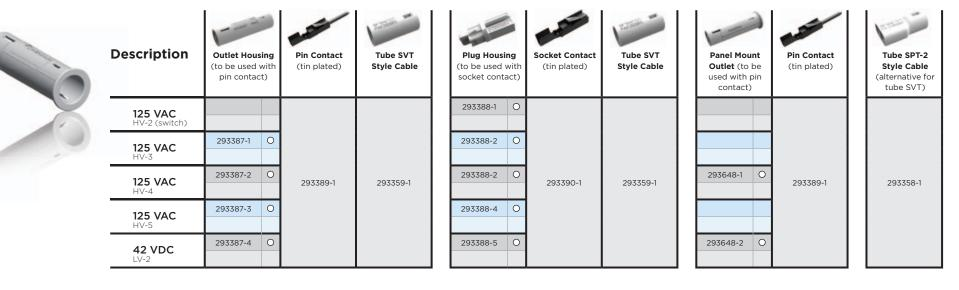
Standard Components UL Style For more technical specifications go to **te.com/lighting** Housing Color O White Description **Splitter Parallel Splitter Serial Outlet PCB Connector Outlet PCB Connector Plug PCB Connector Plug PCB Connector** straight version straight angled version straight version straight angled version 293649-1^{(HV4-(HV4/HV2))} 0 293653-1 Ο 0 293655-1 0 293654-1 0 293652-1 125 VAC HV-2 (swite 293649-2 (LV2-(LV2/HV2)) 0 0 0 0 0 0 **125 VAC** HV-3 293650-2 293653-2 293652-2 293655-2 293654-2 293649-1 (HV4-(HV4/HV2)) 293650-1 0 0 293653-3 0 293652-3 0 293655-3 0 293654-3 0 125 VAC HV-4 Я 293650-3 0 0 0 0 0 125 VAC 293653-4 293652-4 293655-4 293654-4 HV-5 0 0 **42 VDC** LV-2 0 0 0 293650-4 293649-2 (LV2-(LV2/HV2)) 293653-5 293652-5 293655-5 293654-5






Loose Piece Components UL style

For more technical specifications go to **te.com/lighting**



	Description	6 Way Distributor Body (switchable, to be used with coding ring)	Coding Ring	Cover	6 Way Distributor Body	Cover	
	125 VAC HV-2 (switch)						
	125 VAC HV-3	293651-2 (HV3 (6X) + HV2)			293651-1 O		
-	125 VAC HV-4		1740316-1	1740316-1	293587-1 O		293587-1
	125 VAC HV-5						
_	42 VDC LV-2	293651-4 (LV2 (6X) + HV2) O			293651-3 O		



0

NECTOR S Line Product details

4 Pole Version UL Style

-	PCB	Male (socket) Kit for Pins (to be used with pin contact)	Female (plug) Kit for Socket (to be used with socket contact)
Key Gray		293703-3	293702-3
Key White	293415-1	293703-1	293702-1
Key Black	293415-2	293703-2	293702-2

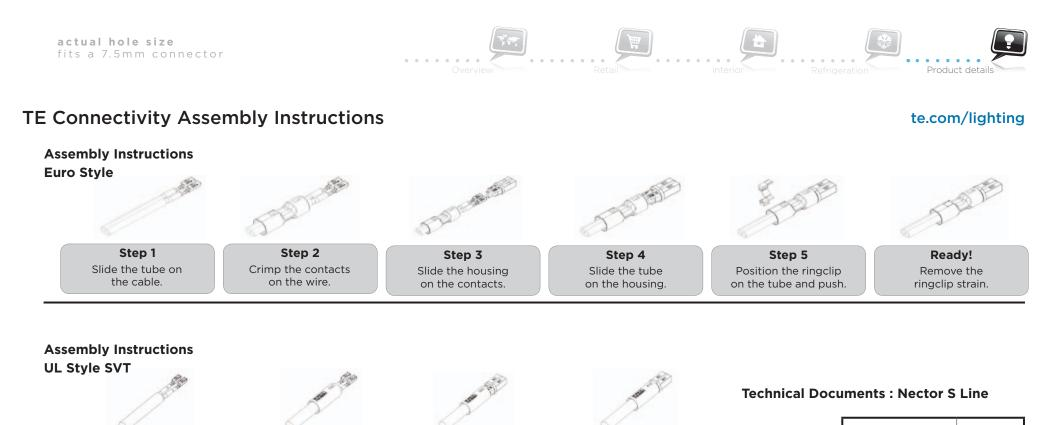
	Pin Contact	Socket Contact	Tool
Loose piece	166293-1	166291-1	169341-1 or 91503-1
Small reel for reel fed Hand tool	5-166053-1	5-166051-1	169424-1
Large reel for applicator	166053-1	166051-1	SC-15 (on request)

Note that Grey key is different from Black & White

Cable Assembly - 4 pole	Female - Female
2ft	1-2083135-1
4ft	1-2083135-2
8ft	1-2083135-3
12ft	1-2083135-4
16ft	1-2083135-5
2ft	2-2083135-1 O
4ft	2-2083135-2 O
8ft	2-2083135-3 O
12ft	2-2083135-4 O
16ft	2-2083135-5 O

	Male - Female	
8ft	1-2083136-1	
12ft	1-2083136-2	•
8ft	2-2083136-1	0
12ft	2-2083136-2	0

For more technical specifications go to **te.com/lighting**







FOR MORE INFORMATION

te.com/lighting

TE Technical Support

Internet:	te.com/help
USA:	+1 (800) 522-6752
Canada:	+1 (905) 475-6222
Mexico:	+52 (0) 55-1106-0800
Latin/South America:	+54 (0) 11-4733-2200
Germany:	+49 (0) 6251-133-1999
UK:	+44 (0) 800-267266
France:	+33 (0) 1-3420-8686
Netherlands:	+31 (0) 73-6246-999
China:	+86 (0) 400-820-6015

Part numbers in this brochure are RoHS Compliant*, unless marked otherwise. *as defined at te.com/leadfree

te.com

© 2011 Tyco Electronics Corporation, a TE Connectivity Ltd. company. All Rights Reserved. 1773457-7 CIS EMEA PDF 08/2011 NECTOR, TE Connectivity, TE connectivity (logo) and TE (logo) are trademarks. Other logos, products and/or company names might be trademarks of their respective owners.

While TE has made every reasonable effort to ensure the accuracy of the information in this brochure, TE does not guarantee that it is error-free, nor does TE make any other representation, warranty or guarantee that the information is accurate, correct, reliable or current. TE reserves the right to make any adjustments to the information contained herein at any time without notice. TE expressly disclaims all implied warranties regarding the information contained herein, including, but not limited to, any implied warranties of merchantability or fitness for a particular purpose. The dimensions in this catalog are for reference purposes only and are subject to change without notice. Specifications are subject to change without notice.

