

## **Fuseholders for Indicating Fuses GMT** Type



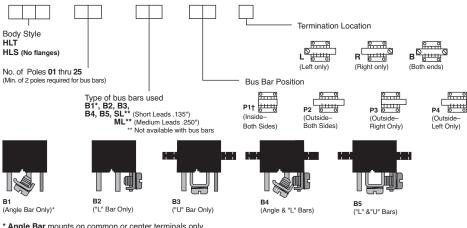
CATALOG SYMBOL: HLS, HLT, PCT FUSEHOLDERS FOR GMT TYPE INDICATING FUSES ELECTRICAL RATING-60V DC, 125V AC UL RECOGNIZED (GUIDE # IZLT2, FILE E14853) 15AMP (60V DC)

## Materials:

Body:	Thermosplastic, UL 94V0 flammability rating
Terminals:	Tin-plated bifrucated copper

For use with GMT Type Indicating Fuses

Multiple Fuseholders with bus bars Ordering Information–Catalog No.



Angle Bar mounts on common or center terminals only.

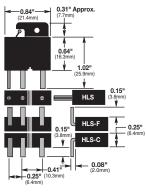
†Min nimum of 4 Poles Required.

\*\*SL Version is not available with bus bars.

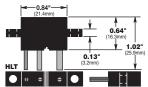
The only controlled copy of this BIF document is the electronic read-only version located on the Bussmann Network Drive. All other copies of this BIF document are by definition uncontrolled. This bulletin is intended to clearly present comprehensive product data and provide technical information that will help the end user with design applications. Bussmann reserves the right, without notice, to change design or construction of any products and to discontinue or limit distribution of any products. Bussmann also reserves the right to change or update, without notice, any technical information contained in this bulletin. Once a product has been select ed, it should be tested by the user in all possible applications.

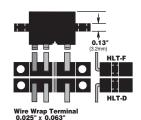
## **Dimensional Data**

Printed Circuit Board Application Shown With GMT Fuse Installed



Note: Similar Body Dimensions of All Holders Are Identical.





-0.84" 0.64" 0.45 **0.19**" (4.8mm)

Panel Mounting Data

- **1.21"** - (30.8mm)

0.86" (21.8mm)

0.15(3.8mm) Dia. 0.16(3.9mm) Dia.

Æ

0.27 (6.7mm)

Fuse Terminal

Alarm Terminal

