

June 2015

Multilayer Band Pass Filter (Balance Output Type)
For 2400-2500MHz

DEA202450BT-7112B1

2.0x1.25mm [EIA 0805]*

* Dimensions Code JIS[EIA]

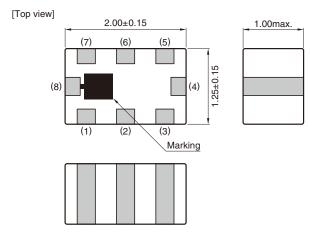


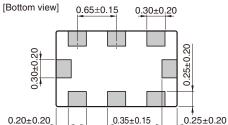
Multilayer Band Pass Filter (Balance Output Type) For 2400-2500MHz

Conformity to RoHS Directive

DEA202450BT-7112B1

SHAPES AND DIMENSIONS

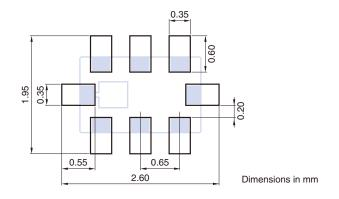




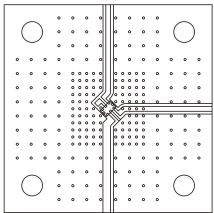
Те	Terminal functions			
1	Unbalanced port			
2 3 4 5 6 7	NC			
3	NC			
4	GND			
5	Balanced port			
6	GND			
7	Balanced port			
8	GND			

Dimensions in mm

■ RECOMMENDED LAND PATTERN



■ EVALUATION BOARD



Port extension value is 139.56ps for all port.

Line width is designed to match 50Ω characteristic impedance depending on PCB material and thickness.

OROHS Directive Compliant Product: See the following for more details related to RoHS Directive compliant products. http://product.tdk.com/en/environment/rohs/

[•] All specifications are subject to change without notice.

[•] Before using these products, be sure to request the delivery specifications.



DEA202450BT-7112B1

ELECTRICAL CHARACTERISTICS

Item	Frequency Range (MHz)	Min.	Тур.	Max.
Unbalanced Port Characteristic Impedance (Ω)			50 (Nominal)	
Balanced Port Characteristic Impedance (Ω)			50+j40 (Nominal)	
Insertion Loss (dB)	2400 to 2500	_	_	2.5
insertion Loss (db)	2400 to 2500	_	_	2.8 (-40 to +85°C)
	10 to 915	41	_	_
	925 to 960	34	_	_
	1570 to 1580	30	_	_
	1710 to 1785	40	_	_
Attenuation (dB)	1805 to 1880	26	_	_
	1850 to 1910	40	_	_
	1920 to 1990	31	_	_
	4800 to 5000	25	_	_
	7200 to 7500	20	_	_
Return Loss at Unbalanced Port (dB)	2400 to 2500	9	_	_
Return Loss at Balanced Port (dB)	2400 to 2500	9	_	_
Phase Balance (deg.)	2400 to 2500	170	_	190
Amplitude Balance (dB)	2400 to 2500	-2	_	2
Common mode attanuation (dB)	88 to 108	15	_	_
Common mode attenuation (dB)	4800 to 5000	18		_
Common mode impecdance	Magnitude	0.6		_
[4900MHz]	Angle (deg.)	-45	_	12

[·] Ta: +25±5°C

■TEMPERATURE RANGE

Operating temperature	Storage temperature
(°C)	(°C)
-40 to +85	-40 to +85

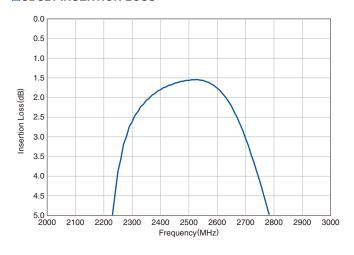
All specifications are subject to change without notice.Before using these products, be sure to request the delivery specifications.



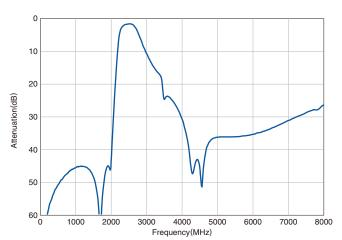
DEA202450BT-7112B1

FREQUENCY CHARACTERISTICS

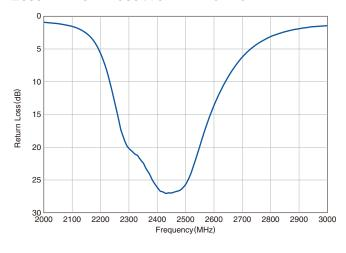
□SDS21 INSERTION LOSS



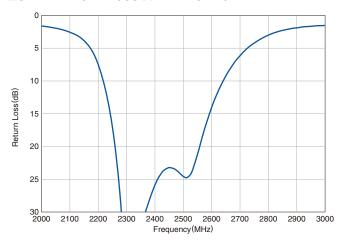
□SDS21 ATTENUATION



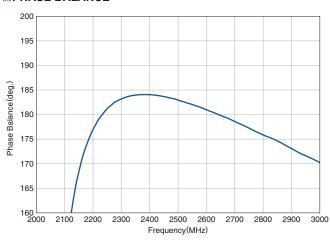
SSS11 RETURN LOSS at UNBALANCE PORT



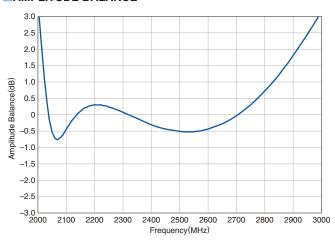
□SDD22 RETURN LOSS at BALANCE PORT



□PHASE BALANCE



□AMPLITUDE BALANCE



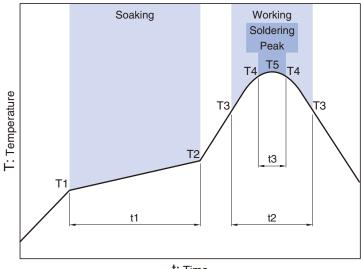
[•] All specifications are subject to change without notice.

[•] Before using these products, be sure to request the delivery specifications.



DEA202450BT-7112B1

■ RECOMMENDED REFLOW PROFILE



	m	

Soaking			Working		Soldering Peak		
Temp.		Time	Temp.	Time	Temp.	Time	Temp.
T1	T2	t1	Т3	t2	T4	t3	T5
150°C	180°C	60 to 120s	230°C	more than 30s	247 to 253°C	within 10s	260°C max.

All specifications are subject to change without notice.Before using these products, be sure to request the delivery specifications.



REMINDERS FOR USING THESE PRODUCTS

Before using these products, be sure to request the delivery specifications.

SAFETY REMINDERS

Please pay sufficient attention to the warnings for safe designing when using these products.

⚠ REMINDERS

The products listed on this catalog are intended for use in general electronic equipment (AV equipment, telecommunications equipment, home appliances, amusement equipment, computer equipment, personal equipment, office equipment, measurement equipment, industrial robots) under a normal operation and use condition.

The products are not designed or warranted to meet the requirements of the applications listed below, whose performance and/or quality require a more stringent level of safety or reliability, or whose failure, malfunction or trouble could cause serious damage to society, person or property.

Please understand that we are not responsible for any damage or liability caused by use of the products in any of the applications below or for any other use exceeding the range or conditions set forth in this catalog.

- (1) Aerospace/Aviation equipment
- (2) Transportation equipment (cars, electric trains, ships, etc.)
- (3) Medical equipment
- (4) Power-generation control equipment
- (5) Atomic energy-related equipment
- (6) Seabed equipment
- (7) Transportation control equipment

- (8) Public information-processing equipment
- (9) Military equipment
- (10) Electric heating apparatus, burning equipment
- (11) Disaster prevention/crime prevention equipment
- (12) Safety equipment
- (13) Other applications that are not considered general-purpose applications

When using this product in general-purpose applications, you are kindly requested to take into consideration securing protection circuit/ equipment or providing backup circuits, etc., to ensure higher safety.

All specifications are subject to change without notice.

[•] Before using these products, be sure to request the delivery specifications.