
0.5mm Pitch Low-Profile Board-to-Board/Board-to-FPC Connectors

DF23 Series



■Features

1. Low profile

The 1.5 mm board-to-board distance makes these connectors ideal for limited space applications.

2. Large variety of number of contacts Available with 10, 12, 14, 16, 18, 20, 30, 40, 50, ar

Available with 10, 12, 14, 16, 18, 20, 30, 40, 50, and 60 contacts.

Connectors with 10 to 20 contacts are ideal for use in small LCD connections in cellular phones, PDA's, video equipment, photo cameras and miniature of other devices requiring reliable connections in a small spaces.

3. Click sensation

Positive click sensation when completely mated confirms correct insertion and connection of all contacts.

4. High contact reliability

Although connectors are low profile, the female contacts maintain reliable spring force assuring secure electrical contact.

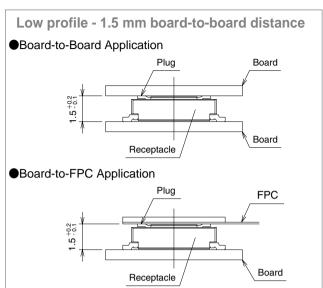
5. Large self-alignment

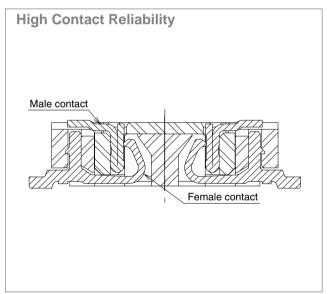
The large range of alignment of 0.3 mm allows for smooth insertion.

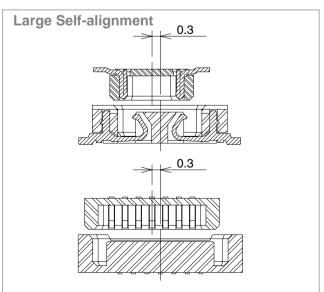
6. Board placement with automatic equipmentFlat surfaces allows placement of embossed tape packaged connectors with vacuum nozzles.

Applications

Mobile phones, PDA's, notebook PC's, digital cameras and other miniature devices.







■Product Specifications

Datinan	Current rating	0.3A	Operating temperature range	-35°C to 85°C (Note 1)	Storage temperature range	-10°C to 60°C (Note 2)
Ratings	Voltage rating	50V AC	Operating humidity range	20% to 80%	Storage humidity range	40% to 70% (Note 2)

Item	Specification	Condition
1. Insulation resistance	500M ohms min.	100V DC
2. Withstanding voltage	No flashover or insulation breakdown	150V AC/1 minute
3. Contact resistance	60m ohms max.	100mA
4. Vibration	No momentary disconnections of 1 μ s min	Frequency of 10 to 55 Hz, single amplitude of 0.75 mm, in 3 directions for 2 hours
5. Humidity	Contact resistance : 60 m ohms max. Insulation resistance : 250 M ohms min.	Temperature of 40°C±2°C, humidity of 90% to 95%, 96 hours
6. Temperature cycle	Contact resistance : 60 m ohms max. Insulation resistance : 500 M ohms min.	(-55°C : 30minutes →5 to 35°C : 10minutes →85°C : 30minutes →5 to 35°C: 10minutes) for 5 cycles
7. Durability	Contact resistance : 60m ohms max.	50 cycles (mating/unmating)
Resistance to soldering heat	No deformation of the insulator parts affecting performance	Reflow: At recommended temperature profile Manual soldering: Soldering iron temperature 300°C, for 3 seconds

- Note 1: Includes temperature rise caused by the current flow.
- Note 2: The term "storage" refers to products stored for long period of time prior to mounting and use. Operating Temperature Range and Humidity range covers non- conducting condition of installed connectors in storage, shipment or during transportation.
- Note 3: Information contained in this catalog represents general requirements for this Series. Contact us for the drawings and specifications for a specific part number shown.

■Materials

Item Part		Material	Finish	Remarks
Receptacles	Insulator	LCP	Color : Black	UL94V-0
Plugs	Contacts	Phosphor bronze	Gold plated	


■Ordering information

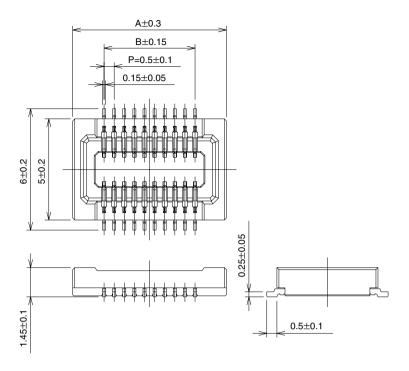
Receptacles/Plugs

$$\frac{\mathsf{DF23}}{0} \; \frac{\mathsf{C}}{2} \; \frac{\; *}{8} \; \frac{\mathsf{DS}}{4} \; \frac{0.5}{6} \; \frac{\mathsf{V}}{6} \; \frac{(**)}{0}$$

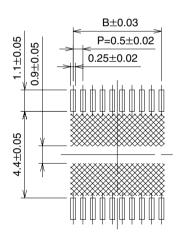
0	Series name: DF23	6	Contact pitch: 0.5mm
2	Metal fitting & Locating boss type C: Without metal fittings, without Locating boss	6	Terminal type V: Straight SMT
3	Number of contacts: 10, 12, 14, 16, 18, 20, 22, 30, 40, 50, 60	7	Packaging type
4	Connector type		Receptacle(51): Embossed tape packaging (2,000 pieces per reel)
	DS: Double-row receptacle		Receptacle(53): Embossed tape packaging (3,000 pieces per reel)
	DP: Double-row plug		Plug(92): Embossed tape packaging (2,000 pieces per reel)
			Plug(91): Embossed tape packaging (3,000 pieces per reel)

■Receptacles





●Recommended PCB Footprints



Note: Shaded area should be free of any conductive traces.

[Packaging/ quantity per reel code] - * *, (* *)

(51): Embossed tape packaging (2,000 pieces per reel)

(53): Embossed tape packaging (3,000 pieces per reel)

Unit: mm

Product No.	CL No.	Number of Contacts	Α	В	Remarks	RoHS
DF23C-10DS-0.5V(**)	CL688-0306-9-**	10	5.1	2.0		
DF23C-12DS-0.5V(**)	CL688-0309-7-**	12	5.6	2.5	(Note 2)	
DF23C-14DS-0.5V(**)	CL688-0300-2-**	14	6.1	3.0		
DF23C-16DS-0.5V(**)	CL688-0307-1-**	16	6.6	3.5	(Note 1)	
DF23C-18DS-0.5V(**)	CL688-0308-4-**	18	7.1	4.0	(Note 2)	
DF23C-20DS-0.5V(**)	CL688-0301-5-**	20	7.6	4.5	(Note 1)	YES
DF23C-22DS-0.5V(**)	CL688-0310-6-**	22	8.1	5.0	(Note 2)	
DF23C-30DS-0.5V(**)	CL688-0302-8-**	30	10.1	7.0	(Note 1)	
DF23C-40DS-0.5V(**)	CL688-0303-0-**	40	12.6	9.5	(Note 1)	
DF23C-50DS-0.5V(**)	CL688-0304-3-**	50	15.1	12.0	(Note 1)	
DF23C-60DS-0.5V(**)	CL688-0305-6-**	60	17.6	14.5	(Note 1)	

Note 1: Available in code (51) only.

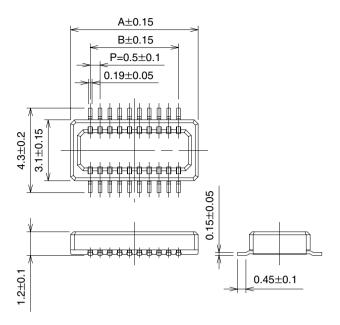
Note 2: Available in code (53) only.

Note 3: Contact Hirose for availability.

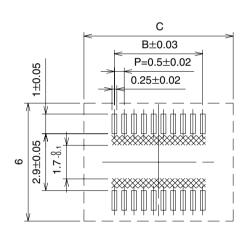
Note 4: Please order embossed tape packaging items by the reel.

■Plugs





▶Recommended PCB Footprints



- Note 1: Shaded area should be free of any conductive traces.
- Note 2: Do not leave any conductive traces or install components in this area.

[Packaging/ quantity per reel code] - **, (* *)

(92): Embossed tape packaging (2,000 pieces per reel)

(91): Embossed tape packaging (3,000 pieces per reel)

Unit: mm

Product No.	CL No.	Number of Contacts	Α	В	С	Remarks	RoHS
DF23C-10DP-0.5V(**)	CL688-0806-1-**	10	4.0	2.0	5.1		
DF23C-12DP-0.5V(**)	CL688-0809-0-**	12	4.5	2.5	5.6	(Note 1)	
DF23C-14DP-0.5V(**)	CL688-0800-5-**	14	5.0	3.0	6.1		
DF23C-16DP-0.5V(**)	CL688-0807-4-**	16	5.5	3.5	6.6	(Note 2)	
DF23C-18DP-0.5V(**)	CL688-0808-7-**	18	6.0	4.0	7.1		
DF23C-20DP-0.5V(**)	CL688-0801-8-**	20	6.5	4.5	7.6	(Note 2)	YES
DF23C-22DP-0.5V(**)	CL688-0810-9-**	22	7.0	5.0	8.1	(Note 1)	
DF23C-30DP-0.5V(**)	CL688-0802-0-**	30	9.0	7.0	10.1		
DF23C-40DP-0.5V(**)	CL688-0803-3-**	40	11.5	9.5	12.6	(Note 2)	
DF23C-50DP-0.5V(**)	CL688-0804-6-**	50	14.0	12.0	15.1	(Note 2)	
DF23C-60DP-0.5V(**)	CL688-0805-9-**	60	16.5	14.5	17.6	(Note 2)	

Note 1: Available in code (91) only.

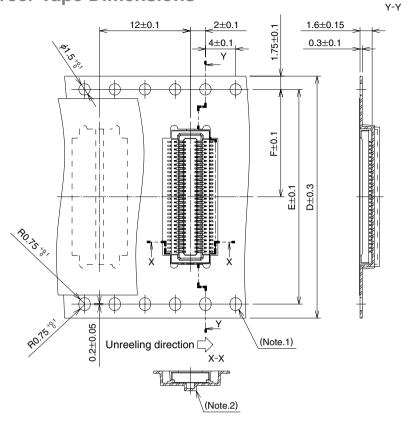
Note 2: Available in code (92) only.

Note 3: Contact Hirose for availability.

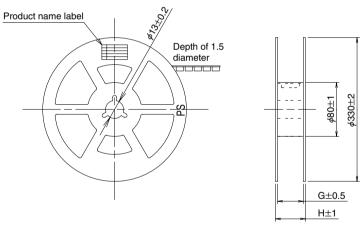
Note 4: Please order embossed tape packaged items by the reel.

● Embossed Career Tape Dimensions

■Receptacles



■Reel Dimensions



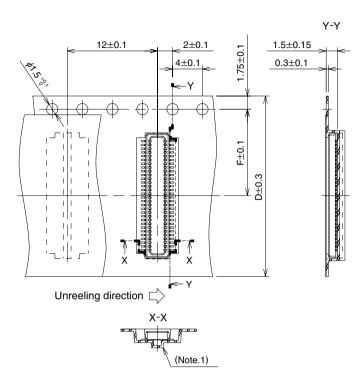
Unit: mm

Product No.	D	Е	F	G	Н
DF23C-10DS-0.5V(**)	16.0		7.5	17.5	21.5
DF23C-12DS-0.5V(**)	16.0		7.5	17.5	21.5
DF23C-14DS-0.5V(**)	16.0		7.5	17.5	21.5
DF23C-16DS-0.5V(**)	16.0		7.5	17.5	21.5
DF23C-18DS-0.5V(**)	16.0		7.5	17.5	21.5
DF23C-20DS-0.5V(**)	16.0		7.5	17.5	21.5
DF23C-22DS-0.5V(**)	24.0		11.5	25.5	29.5
DF23C-30DS-0.5V(**)	24.0		11.5	25.5	29.5
DF23C-40DS-0.5V(**)	24.0		11.5	25.5	29.5
DF23C-50DS-0.5V(**)	24.0		11.5	25.5	29.5
DF23C-60DS-0.5V(**)	32.0	28.4	14.2	33.5	37.5

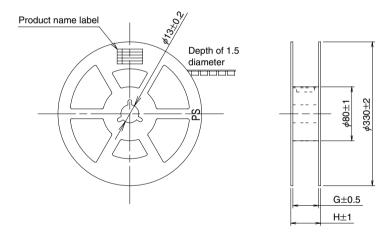
Note 1: This side feed hole is added to embossed tape where the D dimension is 32.0 min. wide.

Note 2: (53) packaging code embossed tape is without the bottom surface protrusion.

■Plugs



■Reel Dimensions



Unit: mm

Product No.	D	F	G	Н
DF23C-10DP-0.5V(**)	16.0	7.5	17.5	21.5
DF23C-12DP-0.5V(**)	16.0	7.5	17.5	21.5
DF23C-14DP-0.5V(**)	16.0	7.5	17.5	21.5
DF23C-16DP-0.5V(**)	16.0	7.5	17.5	21.5
DF23C-18DP-0.5V(**)	16.0	7.5	17.5	21.5
DF23C-20DP-0.5V(**)	16.0	7.5	17.5	21.5
DF23C-22DP-0.5V(**)	24.0	11.5	25.5	29.5
DF23C-30DP-0.5V(**)	16.0	7.5	17.5	21.5
DF23C-40DP-0.5V(**)	24.0	11.5	25.5	29.5
DF23C-50DP-0.5V(**)	24.0	11.5	25.5	29.5
DF23C-60DP-0.5V(**)	24.0	11.5	25.5	29.5

Note: Code number (91) embossed tape is without the bottom surface protrusion.

◆Usage Precautions

