

Cree® 5-mm Blue and Green Round LED C503B-BCS/BCN-030 C503B-GCS/GCN-030



PRODUCT DESCRIPTION

Round LEDs offer superior light output for excellent readability in sunlight and dependable performance. They provide extremely stable light output over long periods of time.

These lamps are made with an advanced optical-grade epoxy offering superior high-temperature and high-moisture-resistance performance in outdoor signal and sign applications.

FEATURES

- Size (mm): 5
- Color and Typical Dominant Wavelength: Blue (470nm) Green(527nm)
- Luminous Intensity (mcd)
 C503B-BCS/BCN-030:
 (1520-8200)
 C503B-GCS/GCN-030:
 (5860-23500)
- Viewing angle: C503B-BCS/BCN/GCS/GCN-030: 30 degree minimum
- Lead Free
- RoHS Compliant

APPLICATIONS

- Electronic Signs & Signals (ESS)
- Motorway Signs
- Variable Message Sign (VMS)
- Advertising signs
- Petrol Signs
- Amusement



ABSOLUTE MAXIMUM RATINGS $(T_A = 25^{\circ}C)$

Items	Symbol	Absolute Maximum Rating	Unit	
		Blue/Green		
Forward Current	$I_{_{\rm F}}$	30	mA	
Peak Forward Current Note1	$I_{\sf FP}$	100	mA	
Reverse Voltage	$V_{_{\mathrm{R}}}$	5	V	
Power Dissipation	$P_{_{\mathrm{D}}}$	120	mW	
Operation Temperature	T _{opr}	-40 ~ +95	°C	
Storage Temperature	T_{stg}	-40 ~ +100	°C	
Lead Soldering Temperature	T _{sol}	Max. 260°C for 3 sec. max. (3 mm from the base of the epoxy bulb)		

Note:

1. Pulse width ≤ 0.1 msec, duty $\leq 1/10$.

TYPICAL ELECTRICAL & OPTICAL CHARACTERISTICS $(T_A = 25^{\circ}C)$

Characteristics		Color	Symbol	Condition	Unit	Minimum	Typical	Maximum
Forward Voltage		Blue/Green	V _F	$I_F = 20 \text{ mA}$	V		3.2	3.6
Reverse Current		Blue/Green	I_R	$V_R = 5 V$	μΑ			100
	Blue		$\lambda_{_{D}}$	$I_F = 20 \text{ mA}$	nm	465	470	480
Dominant Wavelength		Green	$\lambda_{_{D}}$	$I_F = 20 \text{ mA}$	nm	520	527	535
Luminous Intensity	Blue	C503B-BCS/BCN-030	I_{v}	$I_F = 20 \text{ mA}$	mcd	1520	4100	
	Green C503B-GCS/GCN-030		I_{v}	$I_F = 20 \text{ mA}$	mcd	5860	12500	
50% Power Angle	C503	BB-BCS/BCN/GCS/GCN-030	201/2	$I_F = 20 \text{ mA}$	deg	30		



INTENSITY BIN LIMIT ($I_F = 20 \text{ mA}$)

Blue

C503B-BCS/BCN-030 (30 degree min)

esosa bespectives (so degree timi)									
Bin Code	Min.(mcd)	Max.(mcd)	Bin Code	Min.(mcd)	Max.(mcd)				
U0	1520	2130	Ua	1520	1824				
00	1520	2130	Ub	1824	2130				
V0	2130	3000	Va	2130	2564				
VO	2130		Vb	2564	3000				
W0	W0 3000	4180	Wa	3000	3590				
VVO	3000	4100	Wb	3590	4180				
X0	4180	5860	Xa	4180	5020				
λ0	4100	3600	Xb	5020	5860				
Y0	5860	8200	Ya	5860	7030				
10	3000	0200	Yb	7030	8200				

Green

C503B-GCS/GCN-030 (30 degree min)

Bin Code	Min.(mcd)	Max.(mcd)	Bin Code	Min.(mcd)	Max.(mcd)
Y0	Y0 5860	8200	Ya	5860	7030
10	3000	8200	Yb	7030	8200
ZO	9200	8200 12000	Za	8200	10100
20	8200 12000	12000	Zb	10100	12000
A0	40 42000	1,000	Aa	12000	14400
AU	12000	16800	Ab	14400	16800
В0	DO 16000	23500	Ва	16800	20150
DU	16800	23300	Bb	20150	23500

ullet Tolerance of measurement of luminous intensity is $\pm 15\%$

COLOR BIN LIMIT $(I_F = 20 \text{ mA})$

Blue

Bin Code	Min.(nm)	Max.(nm)
B4	465	470
B45	467.5	472.5
B5	470	475
B67	472.5	477.5
В6	475	480

Green

Bin Code	Min.(nm)	Max.(nm)
G7	520	525
G23	522.5	527.5
G8	525	530
G45	527.5	532.5
G9	530	535

ullet Tolerance of measurement of dominant wavelength is $\pm 1~\text{nm}$



ORDER CODE TABLE*

Blue (30 degree min)

Color	Via November	Viewing		Intensity cd)	ı	Dominant \		h	- Package	Standoff
Color	Kit Number	Angle	Min.	Max.	Color Bin	Min. (nm)	Color Bin	Max. (nm)	Раскаде	
Blue	C503B-BCS-CU0Y0461-030	30	1520	8200	B4	465	В6	480	Bulk	Yes
Blue	C503B-BCS-CU0W0451-030	30	1520	4180	B4	465	B5	475	Bulk	Yes
Blue	C503B-BCS-CW0Y0451-030	30	3000	8200	B4	465	B5	475	Bulk	Yes
Blue	C503B-BCS-CU0Y0462-030	30	1520	8200	B4	465	В6	480	Ammo	Yes
Blue	C503B-BCS-CU0W0452-030	30	1520	4180	B4	465	B5	475	Ammo	Yes
Blue	C503B-BCS-CW0Y0452-030	30	3000	8200	B4	465	B5	475	Ammo	Yes
Blue	C503B-BCN-CU0Y0461-030	30	1520	8200	B4	465	В6	480	Bulk	No
Blue	C503B-BCN-CU0W0451-030	30	1520	4180	B4	465	B5	475	Bulk	No
Blue	C503B-BCN-CW0Y0451-030	30	3000	8200	B4	465	B5	475	Bulk	No
Blue	C503B-BCN-CU0Y0462-030	30	1520	8200	B4	465	В6	480	Ammo	No
Blue	C503B-BCN-CU0W0452-030	30	1520	4180	B4	465	B5	475	Ammo	No
Blue	C503B-BCN-CW0Y0452-030	30	3000	8200	B4	465	B5	475	Ammo	No

Green (30 degree min)

Color	Kit Number	Viewing		Intensity cd)	ı	Dominant \	Wavelengtl	n	Dackage	Standoff
Color	Kit Number	Angle	Min.	Max.	Color Bin	Min. (nm)	Color Bin	Max. (nm)	Package	
Green	C503B-GCS-CY0B0791-030	30	5860	23500	G7	520	G9	535	Bulk	Yes
Green	C503B-GCS-CZ0B0781-030	30	8200	23500	G7	520	G8	530	Bulk	Yes
Green	C503B-GCS-CZ0B0891-030	30	8200	23500	G8	525	G9	535	Bulk	Yes
Green	C503B-GCS-CY0B0792-030	30	5860	23500	G7	520	G9	535	Ammo	Yes
Green	C503B-GCS-CZ0B0782-030	30	8200	23500	G7	520	G8	530	Ammo	Yes
Green	C503B-GCS-CZ0B0892-030	30	8200	23500	G8	525	G9	535	Ammo	Yes
Green	C503B-GCN-CY0B0791-030	30	5860	23500	G7	520	G9	535	Bulk	No
Green	C503B-GCN-CZ0B0781-030	30	8200	23500	G7	520	G8	530	Bulk	No
Green	C503B-GCN-CZ0B0891-030	30	8200	23500	G8	525	G9	535	Bulk	No
Green	C503B-GCN-CY0B0792-030	30	5860	23500	G7	520	G9	535	Ammo	No
Green	C503B-GCN-CZ0B0782-030	30	8200	23500	G7	520	G8	530	Ammo	No
Green	C503B-GCN-CZ0B0892-030	30	8200	23500	G8	525	G9	535	Ammo	No

Notes:

- 1. The above kit numbers represent order codes that include multiple intensity-bin and color-bin codes. Only one intensity-bin code and one color-bin code will be shipped on each bulk. Single intensity-bin code and single color-bin codes will not be orderable.
- 2. Please refer to the "Cree LED Lamp Reliability Test Standards" document for reliability test conditions.
- 3. Please refer to the "Cree LED Lamp Soldering & Handling" document for information about how to use this LED product safely.



GRAPHS

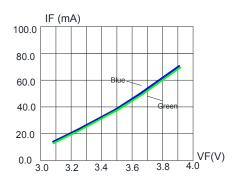


FIG.1 FORWARD CURRENT VS. FORWARD VOLTAGE.

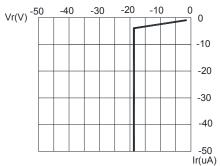
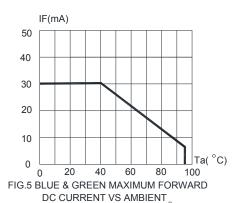


FIG.3 REVERSE CURRENT VS. REVERSE VOLTAGE.



TEMPERATURE (Tjmax=105°C)

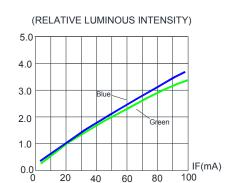


FIG.2 RELATIVE LUMINOUS INTENSITY VS. FORWARD CURRENT

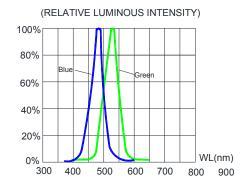
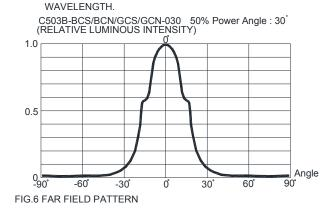


FIG.4 RELATIVE LUMINOUS INTENSITY VS.



The above data are collected from statistical figures that do not necessarily correspond to the actual parameters of each single LED. Hence, these data will be changed without further notice.



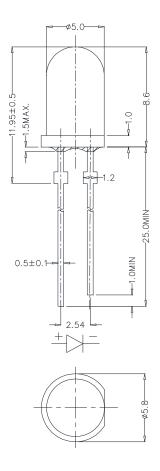
MECHANICAL DIMENSIONS

All dimensions are in mm. Tolerance is ± 0.25 mm unless otherwise noted.

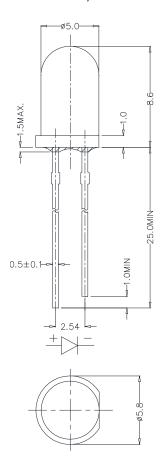
An epoxy meniscus may extend about 1.5 mm down the leads.

Burr around bottom of epoxy may be 0.5 mm max.

C503B-BCS/GCS-030:



C503B-BCN/GCN-030:



NOTES

RoHS Compliance

The levels of environmentally sensitive, persistent biologically toxic (PBT), persistent organic pollutants (POP), or otherwise restricted materials in this product are below the maximum concentration values (also referred to as the threshold limits) permitted for such substances, or are used in an exempted application, in accordance with EU Directive 2002/95/EC on the restriction of the use of certain hazardous substances in electrical and electronic equipment (RoHS), as amended through April 21, 2006.

Vision Advisory Claim

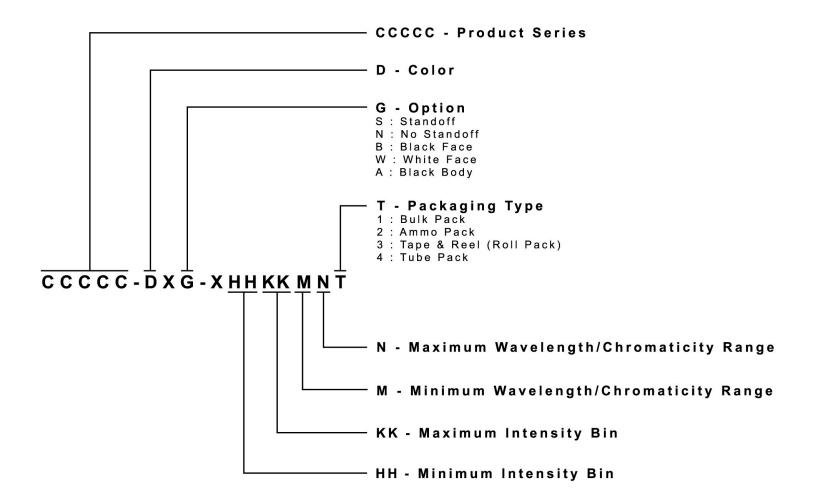
Users should be cautioned not to stare at the light of this LED product. The bright light can damage the eye.



KIT NUMBER SYSTEM

All dimensions in mm.Cree LED lamps are tested and sorted into performance bins. A bin is specified by ranges of color, forward voltage, and brightness. Sorted LEDs are packaged for shipping in various convenient options. Please refer to the "Cree LED Lamp Packaging Standard" document for more information about shipping and packaging options.

Cree LEDs are sold by order codes in combinations of bins called kits. Order codes are configured in the following manner:





PACKAGING

Features:

- The LEDs are packed in cardboard boxes after packaging in normal or anti-electrostatic bags.
- Cardboard boxes will be used to protect the LEDs from mechanical shock during transportation.
- The boxes are not water resistant, and they must be kept away from water and moisture.
- The Bulk Pack types of packaging.
- Max 500 pcs per bulk and Max 2500 pcs per ammo.

Bulk Pack Packaging Type:

Ammo Pack Packaging Type:

