# EdgeMate™ Wire-to-Edge-Card Power Connectors, 3.96mm Pitch, **molex**® with Positive Lock

Available in glow-wire-compatible versions, EdgeMate™ power connectors eliminate the need for mating headers, offering significant cost savings in appliance, industrial and lighting applications



## **Features and Benefits**

Mates directly to the PCB edge card without a mating header	Reduced inventory, bill-of-material and manufacturing costs without having to invest in headers
Glow-wire compatible versions (meeting IEC 60355-1 safety standards)	Ensures safety and protection of end-users in the event of glow-wire overload
Positive-lock design (applicable to non glow-wire-compatible versions only)	Offers strong PCB-to-connector retention
Polarized housing	Ensures correct orientation with the PCB
Bifurcated (dual contact-point) terminals support up to 7.0A current	Allows secondary current paths for long-term electrical performance and reliability
Polarized crimp terminal	Ensures correct terminal orientation and insertion
Connectors without locking features (option)	Give pricing flexibility to suit customer needs





EdgeMate<sup>™</sup> Wire-to-Edge Card Power Interconnects, with and without locking feature

# **Applications**

#### Consumer/Home Appliances

Fitness

Home Appliances

Home Entertainment

HVAC

### Industrial

Power (Power Supplies, UPS)

Wire-to-Device

## Solid State Lighting

Indoor and Outdoor Illumination



Consumer Vehicles and Home **Entertainment Systems** 



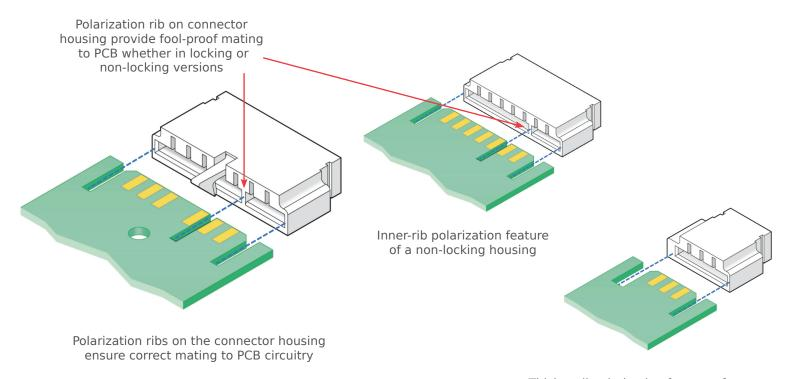
Indoor and Outdoor Lighting



**HVAC** 

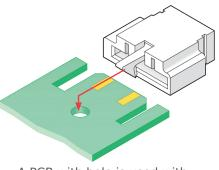
# EdgeMate™ Wire-to-Edge-Card Power Connectors, 3.96mm Pitch, **molex**® with Positive Lock

### **Product Features**

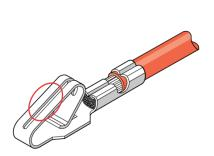


# Thick-wall polarization feature of a non-locking housing

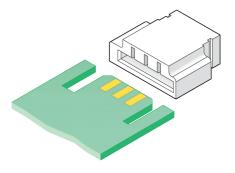
### **Additional Product Features**



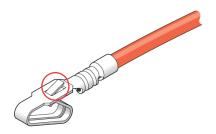
A PCB with hole is used with locking connector version



The bifurcated crimp terminal offers 2 points of contact (or secondary paths) for long-term electrical reliability



A PCB without hole is used with a non-locking version connector



Reverse side of crimped terminal showing locking tang feature which prevents accidental terminal back-out once inserted into the housing cavity

# EdgeMate™ Wire-to-Edge-Card Power Connectors, 3.96mm Pitch, **molex**® with Positive Lock



# **Specifications**

Reference Information

Packaging:

Bag for Housing; Reel for Terminals

Mates With: Edge Card PCB (circuit size determined

by customer)

Terminal Used: Series 172160

Designed In: Millimeters

RoHS: Yes Halogen Free: Yes Glow Wire Compliant: Refer table below

Electrical

Voltage (max.): 600V AC/DC

Current (max.):

7.0A (Phosphor Bronze)

5.0A (Brass)

Contact Resistance (max.):

10 milliohms

Dielectric Withstanding Voltage: 1000V

Insulation Resistance (min.):

1000 Megohms

### Mechanical

Contact Insertion Force (max.): 17.8N Contact Retention to Housing (min.): 35.6N Durability (min.): 25 cycles

#### Physical

Housing:

Nylon 6/6 and Glow-wire UL94-V2

Plating:

Contact Area — Refer Table Underplating — Nickel (Ni)

PCB Thickness: 1.57mm Operating Temperature:

Brass Terminals -40° to +80°C\* Phosphor Bronze Terminals

 $-40^{\circ}$  to  $+105^{\circ}$ C\*

# **Ordering Information**

### **Crimp Terminals**

Part No.	Wire Range	Base Material	Finish
<u>172160</u> -1802	- 18-20 AWG	Dhaanhar Dranza	Select Gold (Au)
<u>172160</u> -1803		Phosphor Bronze	Tin (Sn)
<u>172160</u> -1805		Droop	Select Gold (Au)
<u>172160</u> -1806		Brass	Tin (Sn)

# **Housing with Positive Lock**

Part No.	Circuits	Part No.	Circuits
<u>172159</u> -0502	2	172159-0608	8
172159-0503	3	172159-0609	9
172159-0604	4	172159-0610	10
172159-0605	5	172159-0611	11
172159-0606	6	172159-0612	12
172159-0607	7	-	-

### **Housing without Lock**

Part No.	Circuits	Part No.	Circuits
<u>172159</u> -0003	3	172159-0208	8
172159-0004	4	172159-0209	9
172159-0205	5	172159-0210	10
172159-0206	6	172159-0211	11
172159-0207	7	172159-0212	12

### Housing without Lock (Glow-wire compatible versions)

Part No.	Circuits	Part No.	Circuits
<u>172879</u> -0003	3	172879-0208	8
172879-0004	4	172879-0209	9
172879-0205	5	172879-0210	10
172879-0206	6	172879-0211	11
172879-0207	7	172879-0212	12

www.molex.com/link/edgemate.html

<sup>\*</sup>Including terminal temperature rise when applying electrical current.