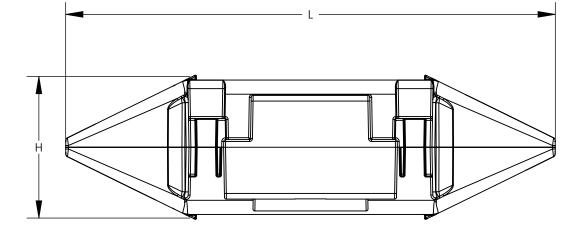
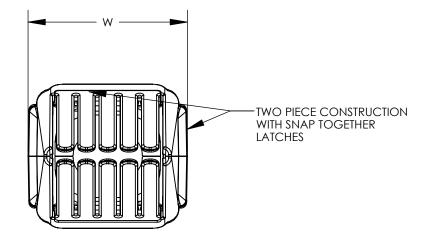
REV	DATE	BY	снк	DESCRIPTION	ECN	-R	SUP	СН
00	12/04	JHNU	JHNU	DRAWING RELEASED				DA
01	4/11	JHNU	JHNU	REMOVED HTAP PART NUMBERS HTCT8-8-1 & HTCT6-6-1, ADDED HTCT6X-6X-1 CONVERTED DWG TO SOLIDWORKS, REVISED AGENCY LOGO	N41472BA-C41472	FLD	FLD	DF
02	5/11	JHNU	JHNU	REVISED PART NUMBER IN TABLE: CLRCVR1-1 WAS CLRCVR2-1	N41472BA-C41472	FLD	FLD	



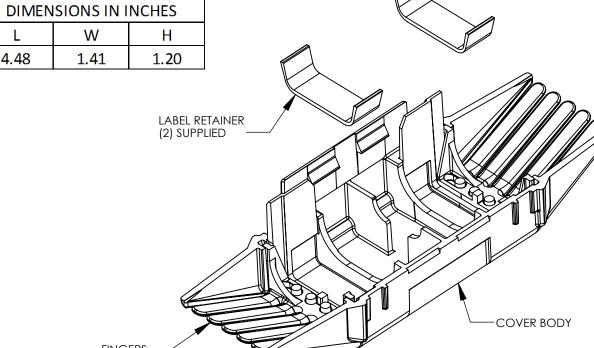


FINGERS

W

1.41

4.48



PART NUMBER

CLRCVR1-1

FOR PANDUIT

H-TAPS

HTCT6X-6X-1

## NOTES

- 1. MATERIAL:
- CLEAR POLYCARBONATE COVER BODY WITH BLACK POLYPROPYLENE FINGERS
- A. HIGH IMPACT STRENGTH
- B. U.V. RESISTANT
- C. FLAMMABILITY RATED (UL94 V-0) D. LIMITING OXYGEN INDEX
- (L.O.I.) = 28 MINIMUM
- 2. UL LISTED & CSA CERTIFIED:
- A. WHEN USED WITH SPECIFIED PANDUIT H-TAPS
- B. MAXIMUM TEMPERATURE RATING OF INSULATION MATERIAL: 90°C
- C. VOLTAGE RATING OF COVER: 600V MAX.
- 3. COVER PART NUMBER INCLUDES TWO (2) COVER HALVES, TWO (2) MATTED SURFACE SNAP IN LABEL RETAINERS, AND TWO (2) CABLE TIES TO SUPPLEMENT THE MOLDED-IN LATCHES.





## CORP. TINLEY PARK, ILLINOIS HTAP CLEAR COVER (CLRCVR1) CUSTOMER DRAWING UNLESS OTHERWISE SPECIFIED DIMENSIONAL TOLERANCES ARE: UNLESS OTHERWISE SPECIFIED, ALL DIMENSIONS ARE GIVEN IN (.X) ± ---(.XX) ± .06 (.XXX) ± ---INCHES, THIRD ANGLE PROJECTION ÀNGLES ± ---DRAWN BY SCALE MAT'L: NONE JHNU DATE DRAWING NO / CAD FILE DWG 12/04 SEE NOTES В C41472\_02 CHK'D SIZE