

## Series 650 **Header Covers**

## **FEATURES**

- Useful for Mounting Components (Resistors, Diodes, etc.)
- Four Ample Cover Heights from 1/8" [3.18] to 3/4" [19.05] high
- Pin Positions Numbered on Cover with Identification Polarization Notch
- Specifically Designed to Snap onto Aries Series 0600 Series Headers

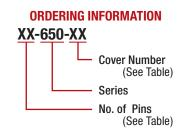
## **GENERAL SPECIFICATIONS**

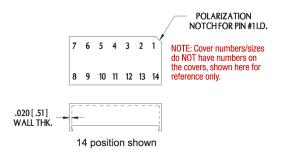
• STANDARD COVER: Black UL 94V-0 4/6 Nylon

## **MOUNTING CONSIDERATIONS**

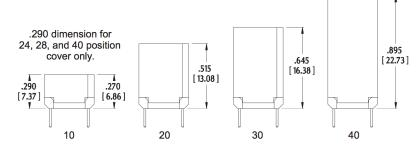
• SUGGESTED PCB HOLE SIZE:  $0.035 \pm 0.002 [0.89 \pm 0.05]$  dia.







Cover No.	Max. Component Height	No. of Pins
10	0.125 [3.18]	4-24, 28, 40
20	0.375 [9.53]	14, 16, 24
30	0.500 [12.70]	14, 16
40	0.750 [19.05]	14, 16



ALL DIMENSIONS: INCHES [MILLIMETERS] ALL TOLERANCES: ±0.005 [0.13] UNLESS OTHERWISE SPECIFIED FOR MATING DIP HEADER, SEE DATA SHEET 12032 **CONSULT FACTORY FOR OTHER SIZES AND CONFIGURATIONS** 

CUSTOMIZATION: ARIES SPECIALIZES IN CUSTOM DESIGN AND PRODUCTION. SPECIAL MATERIALS, PLATINGS, SIZES, AND CONFIGURATIONS CAN BE FURNISHED, DEPENDING ON QUANTITY.

ARIES RESERVES THE RIGHT TO CHANGE PRODUCT GENERAL SPECIFICATIONS WITHOUT NOTICE

PRINTOUTS OF THIS DOCUMENT MAY BE OUT-OF-DATE AND SHOULD BE **CONSIDERED UNCONTROLLED** 



